CALGARY LED WALL VANITY SERIES

Calgary LED Wall Vanity Fixture features a Linear Perforated V-Shaped Design with Solid Metal End Caps, Thin White Acrylic Inlay, and displays a clean and modern look.

Catalog #	Туре
Project	
Comments	Date
Prepared By	

EVERGREEN LIGHTING

SPECIFICATION FEATURES

Material

Aluminum Perforated Sheet construction spot welded for high quality appearance, solid metal end caps, standard powdercoat finish, white smooth acrylic inlay lens, 1/16" thick.

Installation

Supplied with standard mounting hardware to mount to a 4" J-box or plaster ring

Optics

Contact Evergreen Lighting for complete photometrics.

LED

Alta #AL-R-1W-30 LED array to be mounted onto an Aluminum MPCB Board configured to the proper watt-

The LED arrays will be centered within the Lens area and mounted on a white aluminum reflective backplate.

Driver

Specific Drivers will be matched with each different LED array configuration/ wattage. Standard Driver features are:

- **Constant Current**
- 5 year warranty

LED

16W

12W

24W

16W

32W

24"

36"

48"

- 120/277 multi-voltage power supplies
- IP66, IP67

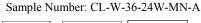


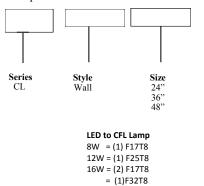
7"H X 24"W X 5"D 7"H X 36"W X 5"D 7"H X 48"W X 5"D

Calgary Series

Labels ETL for US and Canada for damp location

ORDERING INFORMATION

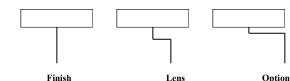




24W = (2) F25T8

32W = (2) F32T8

Evergreen Lighting www.evergreenlighting.com



White Acrylic (A)

Finish Architectural Bronze (AB) Textured Bronze (TBR) Matte Black (MBK) Semi Gloss Black (GBK) Textured Black (TBK) Textured Rust (TR) Matte White (MW) Textured White (TW) Gloss White (GW) Metallic Grey (MG) Textured Gold (TG) Metallic Nickel (MN) Textured Verde Patina (TVP) Satin Brass (SB) Copper Vein (CV) Gold Vein (GV) Silver Vein (SV) Polished Brass (PB) Adder Chrome (CH)

Options EMR, 700 Lumen EMR, 900 Lumen Dimming Drivers Design Modifications