SULLY POST SERIES



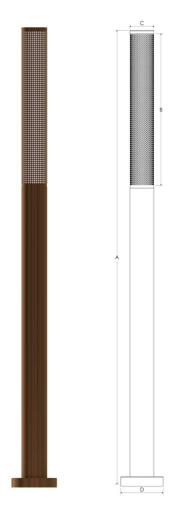




Catalog #	Туре
Project	LED
Comments	POST
Prepared By	5
	Date

SULLY POST SERIES, 6" ROUND

SPECIFICATIONS



Material

All parts are durable Aluminum Extruded Round Tube with .080 Round aluminum Roof Cap, Perforated Full Shield, with supports fabricated for maximum strength.

Lens

Standard White Frosted Premium Acrylic or Clear Frosted Premium Acrylic

LED

ALTA Long Life, high-efficiency, surface mount LEDs mounted on MPCB Aluminum Boards

Lifespan:

100,000 hour LED lifespan based on IES LM-80 results and TM-21 calculations

Driver

0-10V Dimming Driver for 120/277 volt, Constant Current, metal case, 5 year warranty

Label

ETL Listed for US and Canada for Wet Location

DELIVERED LUMENS PER WATT

2700K = 80

3000K = 90

3500K = 100

4100K = 110

5000K = 120

Sample Number: SUL-P6-10'-40LED-AB-WF-30K

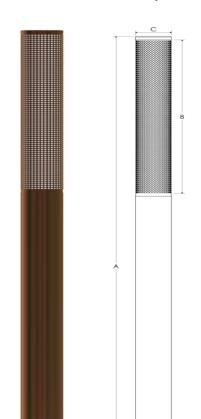
CATALOG NUMBER	WATTS	A	В	C	D
SUL-P6-10'-40LED-FINISH-LENS-KELVIN	40	120"	36"	6"	12"
SUL-P6-10'-60LED-FINISH-LENS-KELVIN	60	120"	36"	6"	12"
SUL-P6-10'-80LED-FINISH-LENS-KELVIN	80	120"	36"	6"	12"
SUL-P6-12'-60LED-FINISH-LENS-KELVIN	60	144"	48"	6"	12"
SUL-P6-12'-90LED-FINISH-LENS-KELVIN	90	144"	48"	6"	12"
SUL-P6-12'-120LED-FINISH-LENS-KELVIN	120	144"	48"	6"	12"
SUL-P6-14'-80LED-FINISH-LENS-KELVIN	80	168"	60"	6"	12"
SUL-P6-14'-120LED-FINISH-LENS-KELVIN	120	168"	60"	6"	12"
SUL-P6-14'-160LED-FINISH-LENS-KELVIN	160	168"	60"	6"	12"

Evergreen Lighting www.evergreenlighting.com



Catalog #	Туре
Project	LED
Comments	POST
Prepared By	
1	Date

SULLY POST SERIES, 8" ROUND



SPECIFICATIONS

Material

All parts are durable Aluminum Extruded Round Tube with .080 Round aluminum Roof Cap, Perforated Full Shield, with supports fabricated for maximum strength.

Standard White Frosted Premium Acrylic or Clear Frosted Premium Acrylic

LED

ALTA Long Life, high-efficiency, surface mount LEDs mounted on MPCB Aluminum Boards

Lifespan:

100,000 hour LED lifespan based on IES LM-80 results and TM-21 calculations

Driver

0-10V Dimming Driver for 120/277 volt, Constant Current, metal case, 5 year warranty

ETL Listed for US and Canada for Wet Location

DELIVERED LUMENS PER WATT

2700K = 80

3000K = 90 3500K = 100 4100K = 110

5000K = 120

Sample Number: SUL-P8-15'-80LED-AB-WF-30K

CATALOG NUMBER	WATTS	A	В	C	D
SUL-P8-12'-60LED-FINISH-LENS-KELVIN	60	144"	48"	8"	14"
SUL-P8-12'-90LED-FINISH-LENS-KELVIN	90	144"	48"	8"	14"
SUL-P8-12'-120LED-FINISH-LENS-KELVIN	120	144"	48"	8"	14"
SUL-P8-15'-80LED-FINISH-LENS-KELVIN	80	180"	60"	8"	14"
SUL-P8-15'-120LED-FINISH-LENS-KELVIN	120	180"	60"	8"	14"
SUL-P8-15'-160LED-FINISH-LENS-KELVIN	160	180"	60"	8"	14"
SUL-P8-18'-120LED-FINISH-LENS-KELVIN	120	216"	72"	8"	14"
SUL-P8-18'-180LED-FINISH-LENS-KELVIN	180	216"	72"	8"	14"
SUL-P8-18'-240LED-FINISH-LENS-KELVIN	240	216"	72"	8"	14"



SULLY POST SERIES 6" & 8" ROUND AVAILABLE OPTIONS

POWDERCOAT FINISHES

Architectural Bronze (AB)
Textured Bronze (TBR)
Matte Black (MBK)
Semi Gloss Black (GBK)
Textured Black (TBK)
Textured Rust (TR)
Matte White (MW)
Textured White (TW)
Gloss White (GW)
Metallic Grey (MG)
Brushed Aluminum (BA) adder
Metallic Nickel (MN)

OPTIONS

LED EMR - Up to 24W OCC Sensors Photo Cell Control TRIAC PHASE DIMMING 0-10V DIMMING 347 VOLT FOR CANADA

SPECIAL OPTIONS

- GFCI Receptacle (GFCI) GFCI duplex receptacle attached to pole with gasket, provided with weather
 proof, self closing cover: located roughly 36" from base of pole. Receptacle is intended only for portable tools or other portable equipment to be connected to outlet only when attended by operating personnel. Please specify voltage if different from luminaire voltage. For use with 120V applications only.
 For other voltages, please consult factory for special requirements.
- Dual Switching (DS) LED's are divided into two (2) circuits with individual drivers, two (2) separated power feeds within the fixture.

MOUNTING

Standard anchor bolts are 5/8" X 24" X 3". Bolts, nuts, and washers shall be hot dipped galvanized steel.

STANDARD ACRYLIC LENS

White Frosted (WF)
Clear Frosted (CFA)

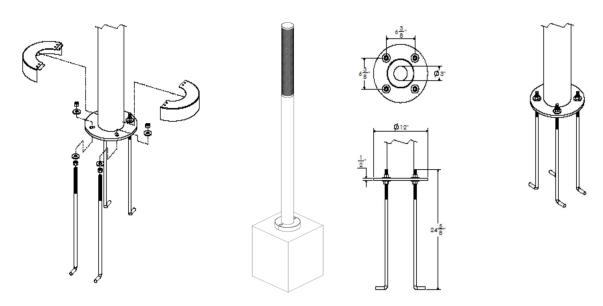
OPTIONAL ALABASTER ACRYLIC LENS WITH 1 SEAM

White Alabaster (WA) Honey Onyx (HO) Natural Horn (NH) Beige Alabaster (BA) Honey Swirl (HS)

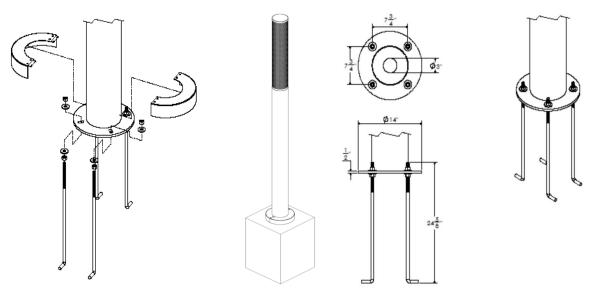
WARRANTY: Evergreen Lighting warrants POST LED products sold by Evergreen Lighting to be free from defects in material and workmanship for a period of One year for metal parts, a period of five 5 years for exterior housing powdercoat finish, a period of five 5 years for LED Light Engines and, a period of five 5 years for LED power components (driver), from the date of sale of such goods to the buyer as specified in Evergreen Lighting shipment documents for each product.



Mounting Template 6" Round



Mounting Template 8" Round



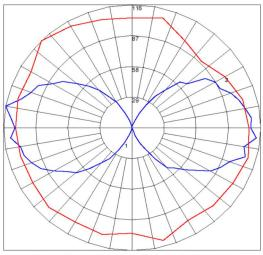


SULLY POST SERIES PHOTOMETRICS

SUL-P6-14'-160LED-35K

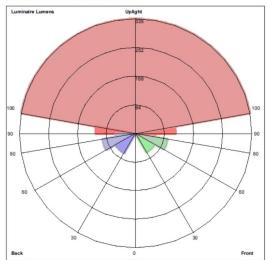
SUL-10-14 -100LED-33N

PHOTOMETRIC FILENAME : SUL-P6-14FT-160LED.IES POLAR GRAPH



Maximum Candela = 115.826 Located At Horizontal Angle = 135, Vertical Angle = 100 #1 - Vertical Plane Through Horizontal Angles (135 - 315) (Through Max. Cd.) #2 - Horizontal Cone Through Vertical Angle (100) (Through Max. Cd.)

PHOTOMETRIC FILENAME: SUL-P6-14FT-160LED.IES LUMINAIRE CLASSIFICATION SYSTEM (LCS) GRAPH



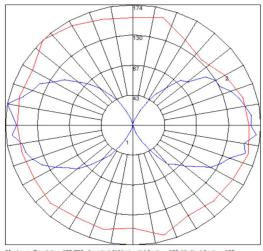
Luminaire Lumens: Front Low=4.2, Medium=64.3, High=94.2, Very High=56.6 Back: Low=4.4, Medium=66.3, High=96.9, Very High=58.5 Uplight: Low=115.2, High=335.4

BUG Rating : B0-U3-G1

SUL-P8-18'-240LED-35K

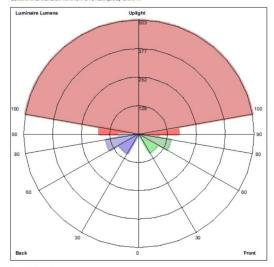
PHOTOMETRIC FILENAME : SUL-P8-18FT-240LED.IES

POLAR GRAPH



Maximum Candela = 173.739 Located At Horizontal Angle = 135, Vertical Angle = 100 # 1 - Vertical Plane Through Horizontal Angles (135 - 315) (Through Max. Cd.) # 2 - Horizontal Cone Through Vertical Angle (100) (Through Max. Cd.)

PHOTOMETRIC FILENAME : SUL-P8-18FT-240LED.IES LUMINAIRE CLASSIFICATION SYSTEM (LCS) GRAPH



Luminaire Lumens: Front: Low=6.2, Medium=96.5, High=141.4, Very High=84.9 Back: Low=6.6, Medium=99.4, High=145.3, Very High=87.7 Uplight: Low=172.6, High=503.1

BUG Rating : B1-U4-G1

Evergreen Lighting www.evergreenlighting.com